

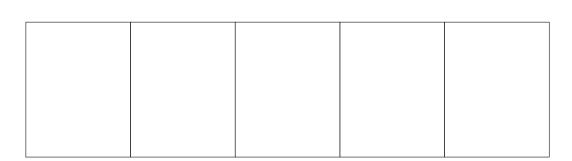
Primary School Visual Art Program

My Family worksheet for lesson plan 3







- 1 In the circle above, paint a colour that you feel represents your family.
 - **Value** is the lightness or darkness in a colour. Sometimes the word tone is used to refer to value.
 - A **tint** is when white is added to any colour making it lighter.
 - A shade is when black is added to any colour making it darker.

- 2 In the above row, paint the middle rectangles the same colour painted in your circle your family colour.
- 3 Using white, mix your family colour to create two different tints lighter than your family colour.
- 4 Using black, mix your family colour to create two different shades darker than your family colour.